國際禮儀 Etiquette & Manners

陳舜仁

Ben Chen



Ben Chen 陳舜仁

- ♦ 學歷
 - ◈ 台北醫學院藥學系 1976年畢業
 - ◈ 國立政治大學企業經理人班 1985年結業

◆經歷

- ♦ 台灣百靈佳殷格翰股份有限公司藥事政策事務經理 (2010~2014)
- ◈ 台灣蘇威股份有限公司總經理(2007-2010)
- ◈ 台灣三共製藥股份有限公司 副總經理 (2002-2003)
- ◈ 台灣拜耳股份有限公司 西藥處 行銷經理 (1998-2001)
- ◈ 美國普強大藥廠中國分公司銷售及行銷總監(1992-1996)

禮儀(Etiquette)的源由

- ◆ 原意為法文的「標籤」,主要是英國宮廷中的產物,根據西方文明國家的傳統禮俗、習尚與經驗逐漸演化而成
- ◈ 國際禮儀重要性-現代人必備條件
- ◈ 入境隨俗
- ◆ 有「禮」走遍天下
 - ◈ 通行於現代文明社會的社交規範
 - ◈禮儀應融於生活

Dress Code 衣的禮節

穿的禮節

- ◈整潔、合時、合宜
 - Dress up?
 - Dress down?
 - Dress right!
- ◈ 服飾的威力
 - ◈ 輪廓、比例、線條、合身、組合
 - ◈布料、剪裁、作工

Dress Code

Formal

Typical events: Weddings, state dinners, etc. Note that the use of white tie and morning dress has become fairly rare in some countries (such as the U.S. and Australia), where black tie or a lounge suit (as appropriate) is often worn to the above events.

Semi-formal

- Typical events: Theatre opening nights, charity balls, etc.
- There is some variation in style depending on whether it is summer or winter. See black tie for more details.

Informal

- Typical events: Diplomatic and business meetings, many social occasions, everyday wear
- Business wear is included in the informal category, generally consisting of a business suit and tie. Informal dress code encompasses all suits, but not all suits are considered business appropriate in fabric, cut, or color.















Informal (Business)



Business casual

Business casual dress, also "smart casual", is a popular work place dress code that emerged in white-collar workplaces in Western countries in the 1990s, especially in the United States and Canada. Many information technology businesses in Silicon Valley were early adopters of this dress code. In contrast to formal business wear such as suits and neckties (the international standard business attire), the business casual dress code has no generally-accepted definition; its interpretation differs widely among organizations and is often a cause of sartorial confusion among workers.

Smart Casual

SMART CASUAL men



pullover

blazer & basic tee

bare ankles

SMART CASUAL women



dress



separates

pullover: USD\$58 from www.asos.com; blazer & bare ankles outfits from thesartorialist.com

dress: GBP38 at www.topshop.com; separates by GAP at www.asos.com


男士正式服裝

- 西裝上衣(套裝或獵裝):毛絨質料、不易起皺、 暗色(黑藍、墨綠、深褐、深棕)
- 襯衫:淺色或與西裝同色系,燙得平整,袖口略 長西裝袖口兩公分,不可是短袖
- 領帶:可展現個人風格但樣式不可太花俏,領帶的長度以蓋住皮帶頭為限
- ◈ 鞋子:黑色或與搭配西裝顏色
- ◈ 襪子:與皮鞋相同,以黑色為主
- ▶ 皮帶:以深色為原則

西裝



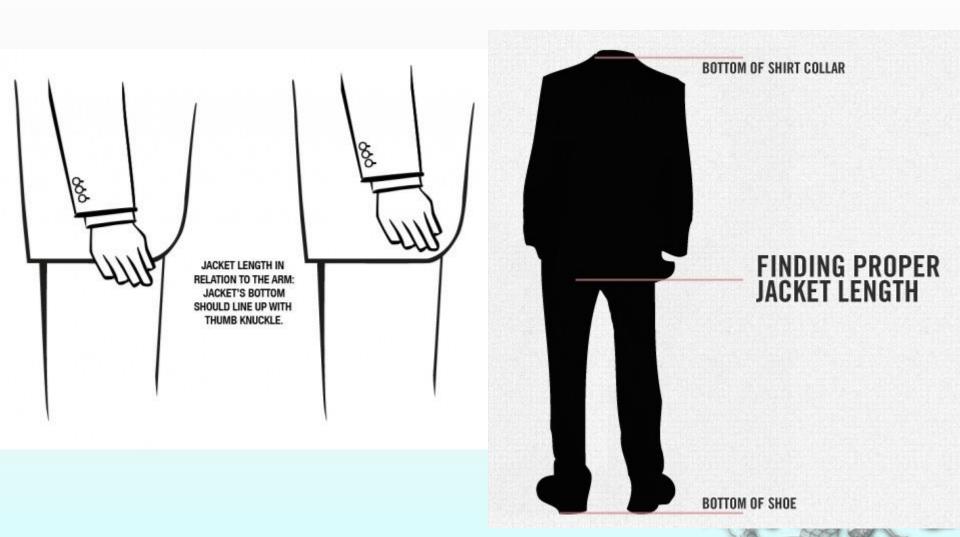
選擇符合自己尺寸的西裝



SHOULDERS CUT TOO WIDE DIMINISH THE HEAD.

SHOULDERS CUT TOO NARROW MAKE THE HEAD APPEAR LARGER THAN IT IS.


西裝的正確長度



襯衫、領帶搭配










褲長



男士正式鞋款



女士正式鞋款




女士正式服裝

- ◆ 日間正式場合以西式套裝為主
 - ⋄ 首飾以小巧精緻為原則,避免太過或太多
 - ◆ 化妝以淡妝、整潔乾淨為主
 - ◈ 皮包以肩背式方形為佳,東西多時,另加手提箱
- ◈ 夜間正式場合


◆ 休閒場合:搭配年齡、身材、在精不在多、注意

姿勢、髮型





女士襯衫



女士服裝注意事項

- ◆ 鞋子選擇易搭配服裝的色彩,中低跟〈高度1~2 吋〉
- ◈ 球鞋及涼鞋均不適合上班
- ◆ 必須記得穿絲襪
- ◈ 三點不露:肩膀、膝蓋、腳指頭
- ◆ 不正式的穿著:細肩帶小可愛、背心式上衣、迷你裙、短褲、涼鞋...等

男性服裝儀容自我檢視

- ◈ 頭髮是否梳理整齊?
- ◈ 鬍子是否刮乾淨?
- ◆ 注意□腔衛生以防止□臭
- ◈ 襯衫是否乾淨?是否有縐折?
- ◈ 古龍水之味道是否太濃或太刺鼻?
- ◈ 不可穿白色之運動襪或樣式太花俏
- ◈ 指甲是否太長?
- ◈ 眼鏡是否清潔?

女性服裝儀容自我檢視

- ◈ 頭髮是否梳理整齊?
- ◆ 長髮是否往後梳好、綁好?
- ◆ 口紅顏色是否合適?
- ◈ 指甲油的顏色是否太濃或太紅?
- ◈ 釦子是否都扣好?
- ◈ 絲襪是否有破損?
- ◆ 是否飾物過多?

Questions?



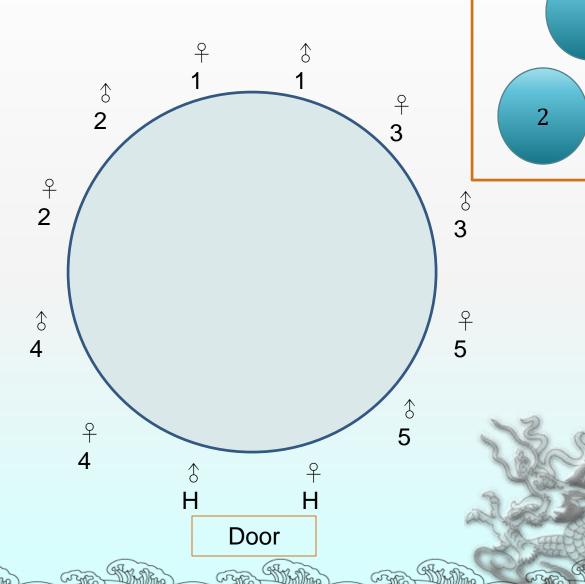
Table Manners 食的禮節

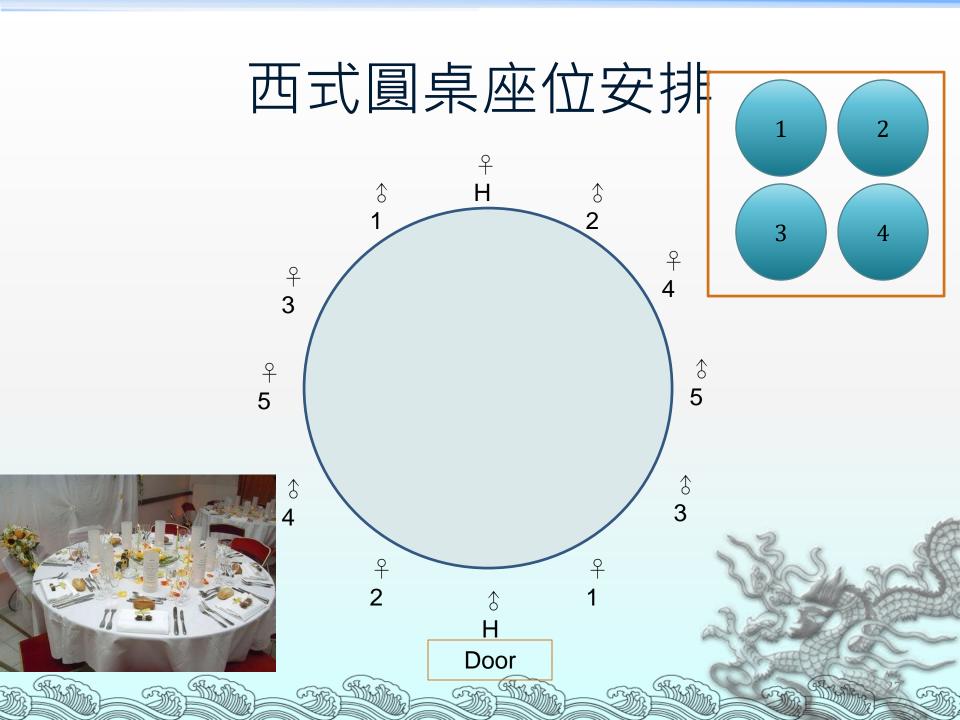


Invitation

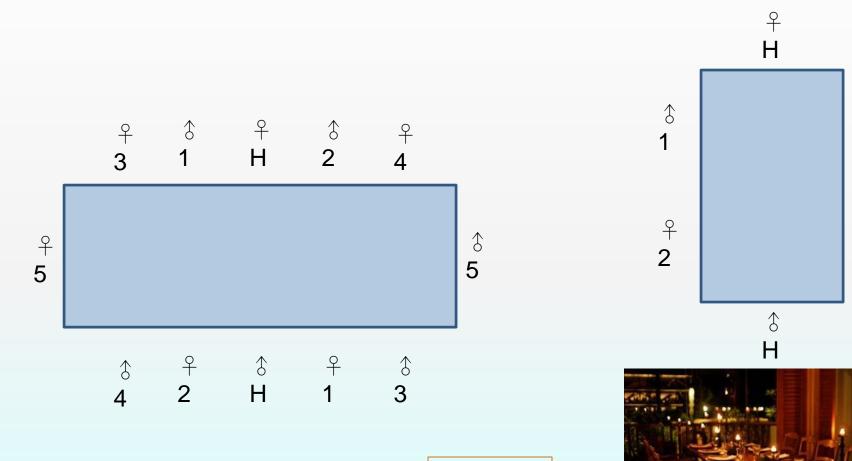
- Date / Time / Place
- Styles
 - Reception / Cocktail
 - Lunch / Supper / Dinner
- RSVP, request for responses
 (French: répondez s'il vous plaît)
- Dress code

中式座位安排





西式方桌座位安排

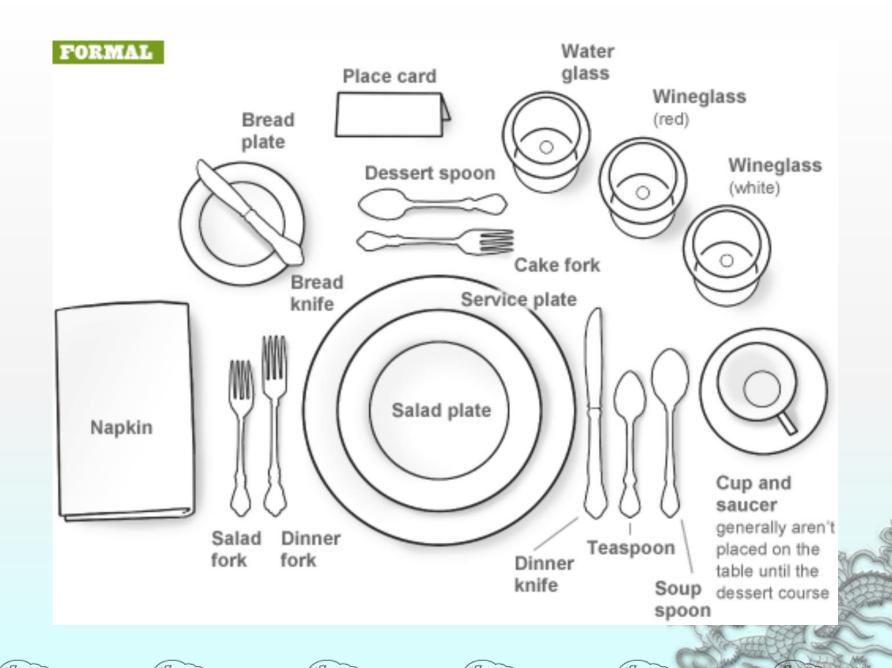


Door

Table Settings



- Solids to the left Liquids to the right "b"read and "d"rink
- Pick up silverware from the outside in toward your plate
- Put napkin on lap as soon as host does. Napkins remain on your lap until completion of meal. Never use as a bib



Wine Glasses



White Wine Glass

Red Wine Glass

Champagne Glass

Courses

- Appetizer
- Soup
- Salad
- Entrée (Main course)
 - Fish
 - Meat
 - Side dishes
- Dessert





Utensils



- Do not make a fist around the handle of the utensil
- Continental style: cut food one bite at a time, use the fork in left hand, tines down, to spear the food and bring to mouth
- American Standard style: cut food a few bites at a time, lay the knife across the plate (sharp edges toward you), and switch fork to right hand to eat





Bread and Butter Etiquette

- If the loaf is not cut, cut a few pieces, offer them to the person to your left, and then pass the basket to your right
- Do not touch the loaf with your fingers, instead use the clothe in the bread basket as a buffer to steady the bread as you slice it
- Place the bread and butter on your butter plate, then break off a bite sized piece of bread, put a little butter on it, and eat it





Manners



- Wait for your host/hostess to pick up his/her fork to eat first
- Wait until everyone at the table has been served before beginning to eat
- Start with "bon appétit"
- Do not talk with food in your mouth
- Chew with your mouth closed
- Do not blow on your soup to cool it; stir it gently to cool off

Buffet style



Table Manners



- Salt and pepper are always passed together
- Taste your food before seasoning it
- Food is served from the left and dishes are cleared from the right
- If you are first to take the bread basket, offer to your left first, take your piece, then pass to the right
- Dip spoon soup away from you to eat
- Do not leave the spoon in the bowl put it on the saucer/platter



When You Are Finished



- Lay your fork and knife (sharp side of knife inward), at the 4:00/10:00 position
- Leave plate where it is don't push it away
- Used napkin goes next to your plate, not on top of the plate
- Do not ask for a toothpick







Common Sense Etiquette

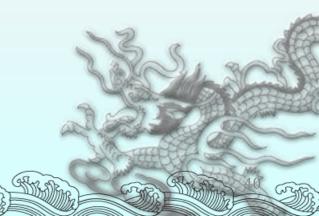
- Turn off phone before any meal or interview
- Men should never wear a hat at the table
- Excuse yourself to go to the restroom to blow your nose – don't blow your nose into your napkin



Drinks

- Aperitif / Cocktail
- Beer
- Champagne
- White Wine
- Red Wine
- Liqueur
- Soft drink





Wine tasting process



- Look
- Swirl
- Smell
- Taste







Small Talk Tips

- Know about your host
- Become knowledgeable about world and national events
- Become familiar with various topics: current best-selling books, news events, famous people, fitness crazes, medical and technological advances, travel, and sports
- Ask others about themselves, their family, work, or hobby
- Ask people their opinions
- Stay away from controversial topics: politics, sex, religion
- Listen, Listen, Listen
- Practice, Practice, Practice



